
EVERLIGHT

DATASHEET

SMD B 12-215/BHC-YMNRY/3C



Features

- Package in 8mm tape on 7" diameter reel.
- Compatible with automatic placement equipment.
- Compatible with infrared and vapor phase reflow solder process.
- Mono-color type.
- Pb-free.
- The product itself will remain within RoHS compliant version.
- Compliance with EU REACH.
- Compliance Halogen Free .(Br <900 ppm ,Cl <900 ppm , Br+Cl < 1500 ppm).

Description

- The 12-215 SMD LED is much smaller than lead frame type components, thus enable smaller board size, higher packing density, reduced storage space and finally smaller equipment to be obtained.
- Besides, lightweight makes them ideal for miniature applications. etc.

Applications

- Telecommunication: indicator and backlighting in telephone and fax.
- Flat backlight for LCD, switch and symbol.
- General use.

1 Copyright © 2010, Everlight All Rights Reserved. Release Date :18-May-2014. Issue No: DSE-0011241 Rev.1 www.everlight.com

Revision : 1 LifecyclePhase: 正式發行 Approved Release Date:2014-05-22 09:48:16.0

Device Selection Guide

Device Selection Guid	е	
Chip Materials	Emitted 0	Color Resin Color
InGaN	Blue	Water Clear
Absolute Maximum Ra	atings (Ta=25)	
Parameter	Symbol	Rating Unit
Reverse Voltage	V _R	5 V
Forward Current	I _F	25 mA
eak Forward Current (Duty 1/10 @1KHz)	I _{FP}	100 mA
Power Dissipation	Pd	95 mW
Electrostatic Discharge	ESD _{HBM}	150 V
Operating Temperature	T _{opr}	-40 ~ +85
Storage Temperature	Tstg	-40 ~ +90
Soldering Temperature	Tsol	Reflow Soldering : 260 for 10 sec. Hand Soldering : 350 for 3 sec.



Revision : 1 LifecyclePhase: App

正式發行 Approved Release Date:2014-05-22 09:48:16.0

Electro-Optical Characteristics (Ta=25

Parameter	Symbol	Min.	Тур.	Max.	Unit	Condition
Luminous Intensity	lv	18.0		45.0	mcd	_
Viewing Angle	20 _{1/2}		130		deg	
Peak Wavelength	λр		468		nm	-
Dominant Wavelength	λd	470.0		475.0	nm	[−] I _F =5mA
Spectrum Radiation Bandwidth	λ		25		nm	
Forward Voltage	V _F	2.50		3.10	V	
Reverse Current	I _R			50	μΑ	V _R =5V
Note: 1. Tolerance of Luminous Intensity: ±11% 2. Tolerance of Dominant Wavelength ±1nm 3. Tolerance of Forward Voltage: ±0.1V						

)

3 www.everlight.com Copyright © 2010, Everlight All Rights Reserved. Release Date 18-May-2014. Issue No: DSE-0011241 Rev.1

Revision :1 正式發行 LifecyclePhase: Approved

Release Date:2014-05-22 09:48:16.0

DATASHEET SMD B 12-215/BHC-YMNRY/3C

EVERLIGHT

Bin Range of Luminous Intensity

Bin Code	Min.	Max.	Unit	Condition
Μ	18.0	28.5		I _F =5mA
N	28.5	45.0	- mcd	

Bin Range Of Dom. Wavelength

Bin Code	Min.	Max.	Unit	Condition
Y	470.0	475.0	nm	I _F =5mA

Bin Range Of Forward Voltage

Bin Code	Min.	Max.	Unit	Condition	
9	2.50	2.70			
10	2.70	2.90	V	I _F =5mA	
11	2.90	3.10			
Note: 1.Tolerance of Luminous Intensity: ±11% 2.Tolerance of Dominant Wavelength ±1nm 3. Tolerance of Forward Voltage: ±0.1V					

Note:

- 1. Tolerance of Luminous Intensity: ±11%
- 2. Tolerance of Dominant Wavelength ±1nm
- 3. Tolerance of Forward Voltage: ±0.1V

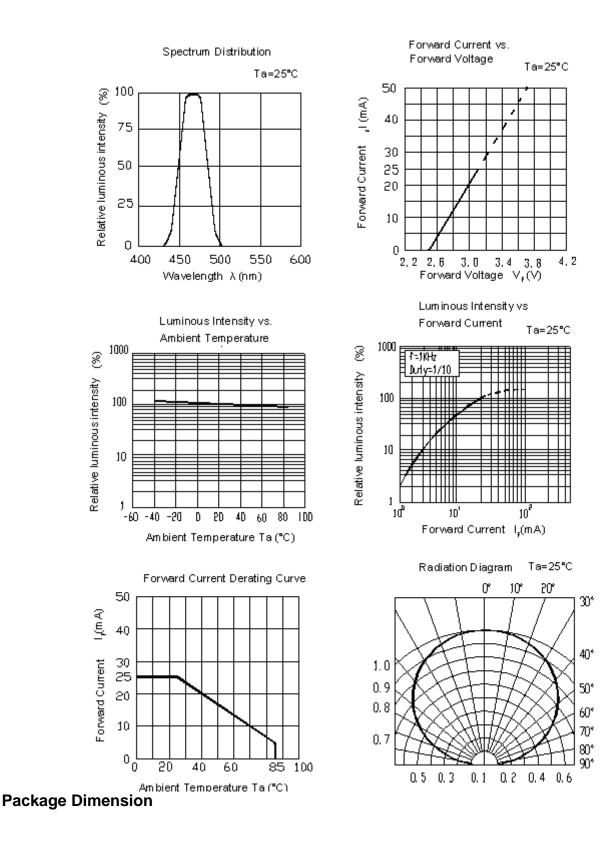


Copyright © 2010, Everlight All Rights Reserved. Release Date 18-May-2014. Issue No: DSE-0011241 Rev.1

Revision :1 正式發行 LifecyclePhase: Approved

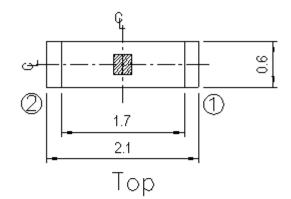
Release Date:2014-05-22 09:48:16.0

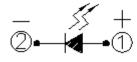
Typical Electro-Optical Characteristics Curves



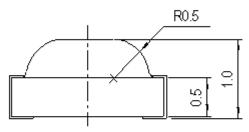
5 Copyright © 2010, Everlight All Rights Reserved. Release Date 18-May-2014. Issue No: DSE-0011241 Rev.1 WWW.everlight.com

Revision : 1 LifecyclePhase: 正式發行 Approved Release Date:2014-05-22 09:48:16.0

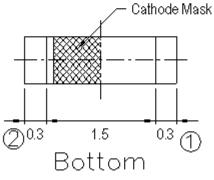




Polarity



Side



Recommend Soldering pad

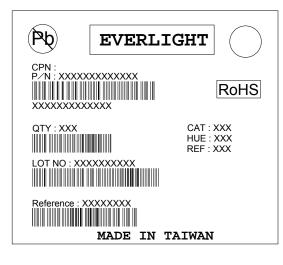
Suggested pad dimension is just for reference only. Please modify the pad dimension based on individual need.

Note: Tolerances unless mentioned ±0.1mm. Unit = mm



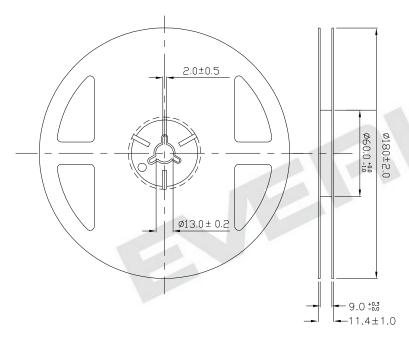


Label Explanation



- CPN: Customer's Product Number
- P/N: Product Number
- · QTY: Packing Quantity
- CAT: Luminous Intensity Rank
- HUE: Chromaticity Coordinates & Dom. Wavelength Rank
- REF: Forward Voltage Rank
- · LOT No: Lot Number

Reel Dimensions



Note: The tolerances unless mentioned is ±0.1mm ,Unit = mm



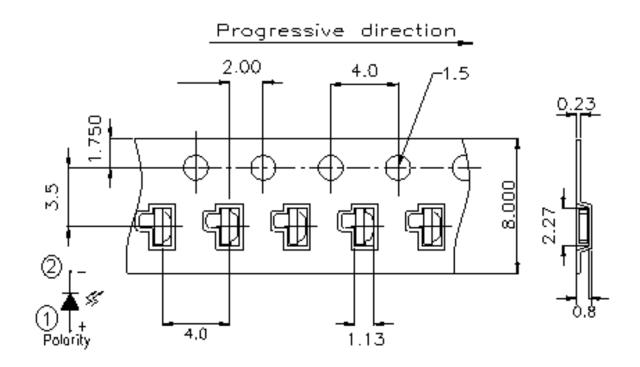
正式發行 Approved

LifecyclePhase:

Release Date:2014-05-22 09:48:16.0

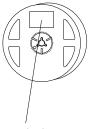


Carrier Tape Dimensions: Loaded quantity 3000 PCS per reel

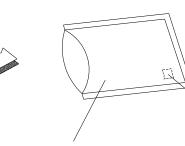


Note: The tolerances unless mentioned is ± 0.1 mm ,Unit = mm

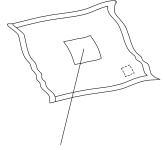
Moisture Resistant Packaging



Label



Aluminum moisture-proof bag



Label

Desiccant





Precautions For Use

1. Over-current-proof

Customer must apply resistors for protection, otherwise slight voltage shift will cause big

current change (Burn out will happen).

2. Storage

2.1 Do not open moisture proof bag before the products are ready to use.

2.2 Before opening the package: The LEDs should be kept at 30 or less and 90%RH or less.

2.3 After opening the package: The LED's floor life is 1 year under 30 or less and 60% RH or less.

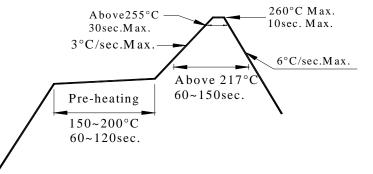
If unused LEDs remain, it should be stored in moisture proof packages.

2.4 If the moisture absorbent material (silica gel) has faded away or the LEDs have exceeded the storage time, baking treatment should be performed using the following conditions.

Baking treatment : 60±5 for 24 hours.

3. Soldering Condition

3.1 Pb-free solder temperature profile



3.2 Reflow soldering should not be done more than two times.

3.3 When soldering, do not put stress on the LEDs during heating.

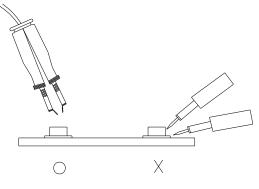
3.4 After soldering, do not warp the circuit board.

4.Soldering Iron

Each terminal is to go to the tip of soldering iron temperature less than 350 for 3 seconds within once in less than the soldering iron capacity 25W. Leave two seconds and more intervals, and do soldering of each terminal. Be careful because the damage of the product is often started at the time of the hand solder.

5.Repairing

Repair should not be done after the LEDs have been soldered. When repairing is unavoidable, a double-head soldering iron should be used (as below figure). It should be confirmed beforehand whether the characteristics of the LEDs will or will not be damaged by repairing.



Revision : 1 LifecyclePhase: 正式發行

Release Date:2014-05-22 09:48:16.0



Application Restrictions

High reliability applications such as military/aerospace, automotive safety/security systems, and medical equipment may require different product. If you have any concerns, please contact Everlight before using this product in your application. This specification guarantees the quality and performance of the product as an individual component. Do not use this product beyond the specification described in this document.

10 Copyright © 2010, Everlight All Rights Reserved. Release Date 18-May-2014. Issue No: DSE-0011241 Rev.1 WWW.everlight.com

Revision :1 LifecyclePhase: 正式發行 Approved

Release Date:2014-05-22 09:48:16.0